Quick Start

NETGEAR®

FE and GE Unmanaged Switches



200 Series:

- 5-Port Fast Ethernet Switch FS205v2
- 8-Port Fast Ethernet Switch FS208v2
- 5-Port Gigabit Ethernet Switch GS205v2
- 8-Port Gigabit Ethernet Switch GS208v2 300 Series:

- 5-Port Fast Ethernet Switch FS305v2
- 8-Port Fast Ethernet Switch FS308v2
- 5-Port Gigabit Ethernet Switch GS305
- 8-Port Gigabit Ethernet Switch GS308v2

600 Series:

- 5-Port Fast Ethernet Switch FS605v4
- 8-Port Fast Ethernet Switch FS608v4
- 5-Port Gigabit Ethernet Switch GS605v5
- 8-Port Gigabit Ethernet Switch GS608v4

Note: Model availability varies by region. For more information, see the NETGEAR website.

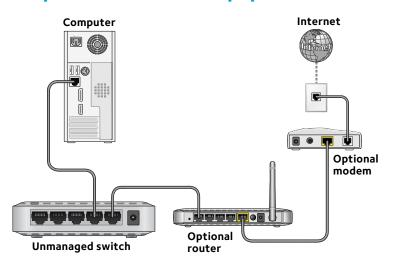




Note: The 300 and 600 series can be wall-mounted.


Note: Product appearance varies by model.

Step 1. Connect the equipment.




Step 2. Connect to power and power on.

Note: Power adapter varies by region.



If your product has an **Off/On** switch, move the **Off/On** switch to the on position to provide power to the device.

Step 3. Check the status.



Technical Specifications

Specifications	Description
Operating temperature	0°C to 40°C
Power adapter	
5-Port Gigabit Ethernet Switch	Input. 100–240 VAC, 50/60 Hz, 0.15A
	Output. 5 VDC, 0.7A
5-Port Fast Ethernet Switch	Input . 100–240 VAC, 50/60 Hz, 0.15A
	Output. 5 VDC, 0.7A
8-Port Gigabit Ethernet Switch	Input. 100–240 VAC, 50/60 Hz, 0.15A Output. 12 VDC, 0.5A
8-Port Fast Ethernet Switch	Input . 100–240 VAC, 50/60 Hz, 0.15A
	Output. 5 VDC, 0.7A

Support

Thank you for purchasing this NETGEAR product.

After installing your device, locate the serial number on the label of your product and use it to register your product at https://my.netgear.com.

You must register your product before you can use NETGEAR telephone support. NETGEAR recommends registering your product through the NETGEAR website. For product updates and web support, visit http://support.netgear.com. NETGEAR recommends that you use only the official NETGEAR support resources.

You can get this installation guide in multiple languages at http://downloadcenter.netgear.com. For product specifications, see the product page or download the data sheet at http://support.netgear.com.

For the current EU Declaration of Conformity, visit http://support.netgear.com/app/answers/detail/a_id/11621/.

For regulatory compliance information, visit http://www.netgear.com/about/regulatory/.
See the regulatory compliance document before connecting the power supply.

WARNING: For safety reasons, it is important that you use only the power adapter that is sold with your product. If you are not sure what power adapter to use, contact NETGEAR technical support.

